- 1 The impact of the COVID-19 health crisis on tourist evaluation and
- 2 behavioural intentions in Spain: Implications for market segmentation
- 3 analysis

Accepted for publication in Current Issues in Tourism 1747-7603), 2021, vol. **(7)**, **919–933**. https://doi.org/10.1080/13683500.2021.1889481 Manuel Sánchez-Pérez Eduardo Terán-Yépez María Belén Marín-Carrillo Gema María Marín-Carrillo

CIMEDES Research Centre
Department of Economics and Business
University of Almeria, Almeria (Spain)

María D. Illescas-Manzano

This research aims to examine consumers' evaluation and expected behaviour changes that may arise in the wake of COVID-19 and to develop a market segmentation. Rooted in the prospect theory, after reviewing health crises, data were collected from a Spanish sample (n=1,000) relating to changes in consumers' evaluations of tourism products due to COVID-19 and their subsequent behavioural intentions. Findings indicate that conventional tourism may be undergoing a downturn as component of the leisure basket. Beyond a heterogeneous repercussion on tourism types and products, changes in relevance of purchase stages together with a reorganization of consumer planning are expected, with more local and individual holidays, more convenient dates, less use of vendors, more insurance contracting, and lower use of public transport and shared services. Moreover, the study provides evidence of the need of linking health risk and tourist behaviour as another behavioural segmentation base, identifying three different response behaviours. Finally, we outline improvements to hospitality and tourism management to face up to this situation.

Keywords: Evaluation; behavioural intentions; COVID-19; health crisis; behavioural segmentation; Spain

#### Introduction

35

36

37

38

39

40

41

42

43

44

45

46

47

48

49

50

51

52

53

54

55

56

57

58

59

Throughout the world tourism industry is currently suffering the effects of the SARS-CoV-2 outbreak. Although previous health-related crises, such as 2003 SARS and 2014 Ebola had an impact, none of those caused so much harm as COVID-19 (OECD, 2020). In this way, COVID-19 will mark a kind of reboot of the tourism activity since this sector is seen as most sensitive to different types of crises (Jin et al., 2019), including health-related ones (Jonas et al., 2011). In this vein, COVID 19 will bring about changes in tourism consumer behaviour that have to be identified and analysed (Sigala, 2020). It should be noted that Spain has been one of the countries most affected by SARS-CoV-2 (Johns Hopkins University, 2020) and because of the paralysis of the tourism industry. With 83.7 million international tourists in 2019, Spain, together with the United States and France, leads the tourism market with a 6% share of arrivals, second by share of receipts (UNWTO, 2020), and a total expenditure of €92.28 M in 2019 (Tourspain, 2020). With tourism accounting for 12% of the GDP and 50% of international guests, Spain's tourism industry is highly competitive, leading the ranking of 140 countries published by the World Economic Forum (2019). Extant research on the impact of crises on tourism is dominated by studies focusing on terrorist activities and wars (e.g., Walters et al., 2019), followed by those of natural cataclysm (e.g., Park and Reisinger, 2010), environmental disasters (e.g., Park & Reisinger, 2010), economic and financial crises (e.g., Jin et al., 2019), and political instability (e.g., Liu et al., 2016). By contrast, only a minority of studies (e.g., Jonas et al. 2011; Mizrachi & Fuchs, 2016; Promsivapallop & Kannaovakun, 2018) have dealt with health-related crises on tourism activity, with the main focus on confidence at destination (Kozak et al., 2007), risk perceptions (Rittichainuwat & Chakraborty, 2009), and tourist expenditure (Senbeto & Hon, 2020).

In this regard, extant literature fails to consider the impact on preference and product choice and in the end in the changes in consumer behaviour in times of health-related crisis. As an only exception, Kozak et al. (2007) analyse the impact of a health crisis on future consumer behaviour. Thus, it is necessary to have evidence to understand how a health-related crisis influences different aspects and stages of consumer decisions. Furthermore, since it has been suggested that the perception of risk derived from a crisis can materialize differently among tourists (Isaac, 2020) and that it is convenient to identify segments of consumers with different levels of affectation in the face of a crisis (Campiranon & Arcodia, 2008), it is relevant to unravel and define consumer segments according to the impact of health crises.

Then, the objective of this study is to analyse tourist consumer behaviour changes in evaluation and product use due to COVID-19. Specifically, to answer diverse research questions that appear as relevant such as, what relevance will tourism have for the consumer in the face of a health crisis? What consequences can be derived from a health crisis on the role of tourism for consumers? How can the consumption of different tourism products be affected? What changes can be produced in consumption habits? Do consumers have heterogeneous response behaviour? These research questions are assessed by carrying out an empirical study based on a sample of the Spanish general population (n=1,000) since it is an ideal setting to study changes in tourist consumer behaviour deriving from COVID-19 based on the Spanish tourism characteristics mentioned above.

This research aims to make several contributions about the effects of COVID-19 on hospitality and tourism. Firstly, as tourism is conceived as a necessity, rather than a luxury (McCabe & Diekmann, 2015) and a determinant of quality-of-life (Uysal et al., 2016), it is worth considering if COVID-19 can modify the role played by tourism in people's lives. Secondly, as perceived risks and fear can modify consumer decision-making (Lerner &

Keltner, 2001), and since a global health crisis such as COVID-19 prompts health risk perceptions (Jonas et al., 2011), quarantines, and travel restrictions, we aim to find out how tourist behaviour and consumption of actual hospitality and tourism products can be altered. Thirdly, we aim to provide insights into consumers' adoption of new hospitality and tourism services that are new trends such as virtual technologies (Tussyadiah et al., 2017) or homesharing (Hossain, 2020). Fourthly, the literature on crises has found it useful to group travellers according to their level of risk perception (Isaac & Velden, 2018); therefore, this work extends segmentation analysis by developing a tourist grouping arising from the heterogeneous behaviour elicited by COVID-19. Finally, we provide indications to improve hospitality and tourism management to adapt to this context.

#### Literature review

#### The interrelation between crisis events and tourist behaviour

Crisis events are unexpected disruptive incidents that can affect the tourist in various ways. Their impact has been verified on tourist flows (Jin et al., 2019), perceived risk (Promsivapallop & Kannaovakun, 2018), tourist behaviour (Kozak et al., 2007), tourist expenditure (Senbeto & Hon, 2020), on travel choice (Kozak et al., 2007; Walters et al., 2019) or indirectly through the emotional states of pleasure (Lehto et al., 2007). Risk perceptions and safety concerns have relevant implications for any hospitality or tourist product (Kim et al., 2016). In particular, credible communications are essential to reduce risk perceptions (Seabra et al., 2014), and promotions should improve the feeling of safety among tourists.

Based on the information-processing approach, that emphasizes the understanding of decision processes (Payne & Bettman, 2004), the impact of crises on tourist's perceived risk is a relevant issue since a high level of perceived risk and safety concerns play a central role

in tourists' decision-making processes (Kozak et al., 2007). Also, prospect theory holds that individuals become more risk-averse as the loss probabilities increase (Kahneman & Tversky, 1979). Thus, risk perceptions of destination's attributes (i.e., facilitators and inhibitors) increase tourist involvement in the tourist buying process through information seeking before and during the trip. Involvement, as an individual process where tourist search information from both contents and channels, has proven to affect safety concerns in travel (Seabra et al., 2014). Since tourists make their travel decisions based on perceptions and not solely on reality (Rittichainuwat & Chakraborty, 2009), perceptions about risk and uncertainty may even weigh most for the formation of tourist decisions. Then, if a destination is perceived as unsafe, its appeal and any intentions to revisit can be affected, and make tourist change their travel plans (Isaac, 2020; Kozak et al., 2007). Evidence of health-related crisis studies due to Covid-19 supports the negative impact on the intention to travel (Sánchez-Cañizares et al., 2020).

This impact of crises on perceived risk can be affected by the exposure of tourists to media (Seabra et al., 2014), or by factors such as gender (Adam, 2015), geographical origin (Kozak et al., 2007), travel experience (Floyd et al., 2004), and age (Kim et al., 2016). Other factors, however, can reduce the perceived risk of tourism, such as previous experience (Rittichainuwat & Chakraborty, 2009), or security perception, since, under a crisis, safety is the most important travel determinant (Zenker et al., 2019).

Indeed, tourist behaviour experiences far-reaching differentiation due to multiple objective and subjective factors related to perceived risk (Isaac, 2020; Kozak et al., 2007). Thus, increasing attention has been paid to the tourists' segmentation based on the main premise that, among the broad spectrum of tourist behaviours, there are large groups of individuals who share similar characteristics that are vital to understanding their behaviour in crisis events (Campiranon & Arcodia, 2008; Isaac & Velden, 2018). However, researchers do

not have addressed how health-related crises could lead to the formation of different groups of tourists, being it a relevant issue to be investigated. In particular, since COVID-19 will bring heterogeneous changes in tourist behaviour and priorities (Sigala, 2020) it is especially relevant to study the different tourist segments that will emerge as a consequence of this pandemic.

#### Health-related crisis events in hospitality and tourism

Health-related crises are a major concern for both tourists and tourism service providers since they influence tourist behaviour in numerous ways, from their traveling decisions to their activities at the destination before, during, and after the crisis (Senbeto & Hon, 2020). Table 1 contains a review of studies on health-related crises in hospitality and tourism.

In the last two decades, *several health-related crises* such as Ebola, SARS outbreaks, the swine flu pandemic, or bird flu have highlighted the vulnerability and fragility of the tourism industry (Jonas et al., 2011; Mizrachi & Fuchs, 2016; Senbeto & Hon, 2020). For example, Taiwan suffered a 71.54% decrease in arrival numbers in the second quarter of 2003 due to the outbreak of the SARS epidemic (Mao et al., 2010). Moreover, according to Kozak et al. (2007) and Mizrachi and Fuchs (2016), the occurrence of serious infectious diseases in a destination leads to a decrease in tourist arrivals, even in danger-free zones.

Table 1. Selected publications on health-related crisis effects on hospitality and tourism.

Author/s (Year)	<b>Event under study</b>	Setting	Concepts studied	Principal findings
Mizrachi & Fuchs (2016)	Ebola	200 posts from TripAdvisor about 11 African countries	Risk handling	Tourists handle the risk through social media posts when visiting countries with health-related crises.
Mao et al. (2010)	SARS	Inbound arrivals from Japan, Hong Kong, and the USA in Taiwan.	The recovery of tourism industry after an infectious disease outbreak	Differences in recovery patterns according to the tourist's home country.
		232 potential tourists in Haifa,	Personal background, travel behaviour, information use,	Health risk perception ranks relatively high against other types of risk perception.
(2011)	epidemic	Israel	general risk perception, health risk perception	Environmentally induced factors contribute greater overall perception of health risk than any others.
Rittichainuwat & Chakraborty (2009)	SARS and bird flu in Thailand.	570 questionnaires with inbound leisure travellers to Thailand.	Tourists' risk perception	Perceived disease risk is mitigated by travellers' prior experience with the foreign country.
Senbeto & Hon (2020)	SARS, 2008 recession, and bird flu	Secondary data from tourists visiting Hong Kong	Tourist behaviour expenditure	Tourism expenditure is reduced during and after crises.
Kozak et al.	CADC - daysla	1100	Types of risks, probability of occurrence, media efficacy,	High probability of change in travel plans due to risk in the destination.
(2007)	SARS outbreaks	1180 travellers visiting Hong Kong	probability of changing the travel destination, confidence- building measures for travel	Risk perceptions and types of confidence-building measures for travel differ between geographical regions.
Promsivapallop	The travel risk dimensions,	323 German university students,	Dimensions of travel risk perception: health, safety,	In health risk, familiarity seekers possess higher risk perceptions than novelty seekers.
& Kannaovakun (2018)	including health- risk,	intentions to visit Thailand	crime, false practice, mass, communication, and political risk	Respondents who have previous visit experience to Thailand perceived lower health risk levels

Regarding tourist profiles, Lepp & Gibson (2003) assert that women show a higher sensitivity to potential health-related risks than men. Similarly, Promsivapallop & Kannaovakun (2018) detected that young adults with prior visit experience have lower perceptions of health risk than those who have no prior visit experience and familiarity seekers tend to perceive higher levels of health risk than those with more novelty-seeking characteristics. Finally, with respect to risk control, Jonas et al. (2011) observed that risk associated with environmental aspects beyond the control of traveller behaviour contributes more to the overall perception of risk to traveller health.

The literature review also highlights the importance of a comprehensive *understanding* of the behaviour of tourists during different stages. Senbeto and Hon (2020) found that the nature and phases of crises do not equally influence tourists in terms of age, the purpose of visit, and expenditure patterns in tourists.

## Consequences of COVID-19 in Spanish tourism industry

In response to COVID-19 the Spanish National Government activated a state of alarm and emergency which has been prolonged for 99 days, with the imposition of a strict lockdown that has closed frontiers, limited inland movements, and forbidden tourism travel (Spanish Government, 2020). The number of international tourist arrivals to Spain in April 2020 was zero (UNWTO, 2020), and the forecasted revenue losses in the tourism industry during the lockdown reaches about €43.46 billion (Statista, 2020). Specifically, hotel reservations fell to a historical 0% in April and 1% in May 2020 (Spanish National Statistics Institute, 2020).

Regarding transport, it is estimated that there will have been a 55% reduction in air traffic in Spain by the end of 2020, and a loss of 114 million passengers (IATA, 2020). The air sector has resumed its flights immersed in a price war (La Vanguardia, 2020). The reduction in air traffic, closely linked to tourism, has generated air revenue losses estimated at

€15,000 M in Spain (ALA, 2020). By contrast, trains have increased their prices after the resumption of the service (El País, 2020), once the lockdown had been eased through a progressive de-escalation process (Spanish Health Ministry, 2020).

It should also be said that Spain offers travellers different types of tourism according to trip goals (e.g. leisure tourism, cultural tourism, sports tourism) (Albaladejo & González-Martínez, 2019), and destinations (e.g., coast tourism, urban tourism, rural tourism) (Rodríguez-Pérez de Arenaza et al., 2019). As it has happened in previous crisis events in Spain, COVID-19 is expected to impact differently on the diverse types of tourism. Thus, for example, Spain's mass tourism destinations, mainly linked to holiday tourism in urban and coastal destinations, have been recognized as the most affected types of tourism in previous crises (cf. Garau-Vadell et al., 2018).

#### Methodology

#### Data collection and sample

A structured, self-administered online questionnaire method and convenience sampling technique has been used to obtain quantitative data. This research method is considered useful to reach a large target sample (Isaac, 2020). The questions and statements in the questionnaire were extracted and adapted from English sources, translated into Spanish for the collection of data from a Spanish sample, and then translated back into English. No problems were encountered during the double translation process or in a prior content analysis. The questionnaire was developed with Google Forms and responses were further analysed with SPSS. Data collection was carried out from the period of 30 April – 12 May 2020. During this period, 1,000 valid responses were obtained. The sample consists of Spanish residents over 18 years old. Following previous articles (e.g., Isaac, 2020), the survey was conducted through

various channels (Facebook, LinkedIn, Whatsapp, email), and also forwarded by the individuals that were primary recipients, i.e. following the so-called snowball strategy.

#### Measurement

The questionnaire is divided into four sections<sup>1</sup>. The first section aims to obtain information about the role of tourism in people's lives and the effect profile derived from COVID-19. To detect if tourism is essential in people's lives, if it is part of their well-being, or if it is considered as a leisure activity, is relevant when studying travel behaviour since this could influence tourist behaviour (Uysal et al., 2016). Furthermore, understanding who will be the most affected is relevant, since each segment of consumers has a relevant share within the tourism market.

The second section collects information about the range of the effect and the expected impact on products and prices, including alternatives such as virtual technologies. Using established classifications of types of tourism by destination and by reason for the trip (Goeldner & Ritchie, 2012), products that comprise the tourist offer from the customer's point of view (Medlik & Middleton, 1973), and using virtual technologies according to the different destination 'environments' (Tussyyadiah et al., 2017), we address these issues. A weighted index was created by scoring the 5 levels of response (1 = none to 5 = much) and considering the total sample of respondents. Considering s as the sample size, the index can be calculated as:

$$\sum_{1}^{5} \frac{I_{i}}{5 \times s}$$

The third section gathers information about the changes in tourist behaviour patterns, i.e. indicate future behaviour and future tourism after COVID-19. Accordingly, several

<sup>1</sup> The complete survey instrument can be obtained by accessing the supplementary material of this study.

questions considering the possible changes in tourist behaviour were included in the questionnaire. These questions were created/adapted based on previous work that has investigated changes in tourism consumer behaviour when facing various types of crisis events. Some example questions that arise are about traveling more locally or internationally (Reisinger & Mavondo, 2005), purchasing more or less travel insurance (Sarman et al., 2020), traveling more individually or collectively (Meng, 2010), or using home-sharing services more or less frequently (Hossain, 2020).

Finally, information on socio-demographic factors were gathered, including gender, age, educational level, and home province (in Spain), since previous literature has shown that personal factors influence tourist behaviour (Isaac, 2020).

#### Demographic profile of the respondents

Of the 1,000 respondents who participated in this study, considering gender, 44.3% were male (n = 443) and 55.7% were female (n = 557). Most of the participants were aged between 41 and 54 years old (38.3%) closely followed by those between 25-40 years old (37.2%). The other categories, 55-65 years old (13.6%), 18-24 (5.9%), and 65 or more (5.0%) complete the sample. Regarding educational level, the majority of respondents (68.7%) held a university degree, while 25.7% had completed secondary studies and 5.6% primary studies. Finally, looking at the home province, our study encompasses 37 out of the 52 provinces of Spain.

#### Results

#### The importance of tourism and the effect profile derived from COVID-19

Concerning the *importance of tourism in people's lives*, only a minority of the respondents, 4.2% and 4.6% considered that tourism was not essential or is not part of their well-being respectively. On the contrary, 59.5% consider that tourism is quite or very essential in their lives (37.5% quite and 22.0% very) and 53.1% conceive tourism as part of its well-being

(34.8% quite and 18.3% very). Besides, it is remarkable that more than half of respondents (51.6%) consider that after COVID-19 *traveling as a leisure activity* will be less highly considered, while 13.2% thinks it will be equally well considered, 9.7% that it will be higher, and a quarter (25.5%) that it will depend on the chosen destination. Our findings also reveal that 41.3% of respondents consider that the elderly will be the most affected group with regard to travel after COVID-19, followed by adults (30.2%), and, to a lesser extent, young people (15.5%) and children (13.0%).

## Scope of the impact of COVID-19 on tourism types and products

Regarding the effect on *tourism types by destination*, Figure 1 shows that the average expected impact on the four destinations is 67 over 100. By disaggregating this according to type, we find that urban tourism is expected to be the most affected (79.26), closely followed by coastal tourism with 78.26.

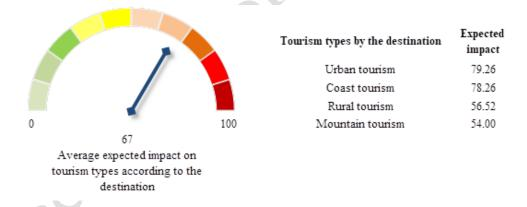


Figure 1. Expected negative impact on consumption of tourism types by destination (0–100)

To further understand the impact of COVID-19 on tourism, we also asked respondents for their perception of how *tourism types according to the reason for the trip* will be affected. In this case, it can be seen that leisure tourism will be the most affected (74.20) and that nature tourism will be the least (32.90), while the other four types of tourism are very close to the average effect (54.00) (see Figure 2).



Figure 2. Expected negative impact on consumption of tourism types by trip' goals (0–100).

Respondents were also consulted whether they believe that COVID-19 will influence the *prices of different tourism products* (see Figure 3). The results obtained reveal that of the four categories of hospitality and tourism products that make up the tourist offer, a greater increase in the price of transportation (22.65%), and food (22.20%) is foreseen than for the activities at the destination or the accommodation.

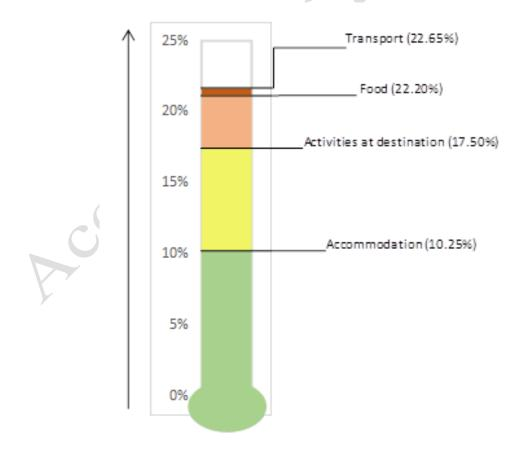


Figure 3. The expected increase in the prices of travel-related expenses (%).

## Impact on the adoption of virtual technologies

Another issue that appears to be relevant when studying the impact of COVID-19 on tourism has to do with *virtual technologies*. It can be seen that an increase, albeit modest in the use of these technologies is expected, (see Figure 4). The average increase is 51, which does not differ too much according to the type of 'environment'. Although it is expected that their use will grow mostly in places of mass tourism (53.24), similar growth is expected in places of cultural content (52.81) and far-off destinations (50.97).

Additionally, results show a positive relationship between expected price increases and the use of virtual technologies (prices and places of massive visit (r = .071, p = .025), prices and places of cultural content (r = .097; p = .002), prices and far-off destinations (r = .099, p = .002), and prices and vulnerable natural environments (r = .082; p = 0.009). In other words, the greater the expected price increase the greater the tendency to use virtual technologies.

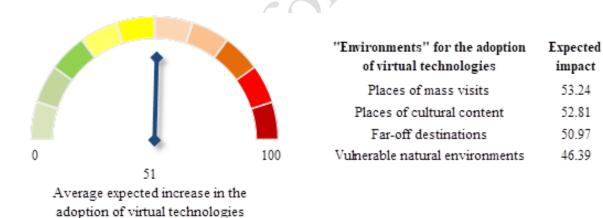


Figure 4. The expected increase in the adoption of virtual technologies (0–100).

#### Changes in tourist behaviour patterns

An immediate issue to be considered concerns the changes in the *geographical distance of travel* as a result of COVID-19. In this sense, 70.0% of those surveyed expressed their desire to travel more domestically, while 29.1% plan to continue traveling as before and only a

marginal 1% express their desire to travel more internationally. Regarding *traveling individually or collectively*, findings reveal that 23.1% of people increase their interest in traveling individually, with this trend being somewhat greater among women (25.0%) than men (20.8%). Furthermore, regarding the organization of the trip, most respondents (68.7%) opt to continue using *tourist intermediaries* as before, while 19.8% will reduce their use and 11.5% will increase it.

Additionally, when asked about *contracting insurance*, the majority of those surveyed (47.7%) said that they would continue to contract the same insurance as before COVID-19, although it should be borne in mind that 34.4% of people said that they would contract greater insurance, as opposed to 17.9% who thought that they would contract less insurance. It should also be noted that the tendency to contract more insurance is greater among women (38.0%) than for men (31.6%).

In terms of *length of holidays*, although the majority of respondent's holidays (71.4%) will be of the same length as before, a significant number (27.0%) plan to shorten their vacations. Furthermore, 38.3% of respondents will choose to modify their *usual travel dates*.

Table 2. Changes in usual travel dates according to sex and age (%)

Age	I would modify m	y usual travel date	I would travel on the usual date		Total
	Male	Female	Male	Female	20002
18-24	6.8%	10.1%	2.7%	5.3%	5.9%
25-40	28.8%	42.2%	37.0%	37.5%	37.2%
41-54	45.9%	30.0%	39.4%	40.0%	38.3%
55-65	14.3%	13.5%	14.1%	12.8%	13.6%
>65	4.2%	4.2%	6.8%	4.4%	5.0%
Total sample	146	237	297	320	1,000
	$\chi^2 = 11.9$	04; p=.018	$\chi^2 = 4.388$	8; p=.356	$\chi^2 = 9.932$ ; p=.042

It should be noted that once again we found differences according to the sex of the respondents. In this case, 42.5% of women would opt for a change of dates, compared to

33.0% of men. These results reflect that there is a homogeneous pattern based on age and sex among those who would consider changing their traveling dates ( $\chi^2 = 11.904$ ; p=.018) (see Table 2).

Moreover, respondents were asked about changes in their intended use of homesharing. The majority (54.5%) stated that they will use shared housing establishments to a lesser extent, in contrast to only 1.8% who say they will use them more and 43.7% who say they will use them the same as before COVID-19. Intentions to use home-sharing is related to sex (see Table 3). There is also a positive relationship between travel intentions according to geographical distance and the intention to use home-sharing ( $\chi^2$ =73.386; p=.000). These findings illustrate that there is a homogeneous pattern based on gender and travel intentions according to geographical distance with intentions to use home-sharing.

Table 3. Relationship between consumer profile and intention to use home-sharing (%)

	I will use shared housing more	I will use it the same as before	I will use shared housing less	Total
Male	44.4	51.1	59.6	44.3
Female	55.6	48.9	40.4	55.7
Sex		$\chi^2 = 6.575$ ; p=.037		
More locally	16.6	56.1	81.0	70.0
The same as before	83.4	43.3	17.8	29.1
More internationally	0.0	0.6	1.2	0.9
Geographical distance		$\chi^2 = 73.386$ ; p=.000		

To continue to study in-depth the changes in consumer's decision-making, we compared the *importance of travel planning stages before and after* COVID-19 (results are shown in Table 4).

Table 4. Changes in the importance of phases of a tourist trip (%)

		Before COVID-19	After COVID-19	Δ%	t	p
How	Trip organization and preparation	23.02	25.95	+12.73	15.659	< .001
important were/will be	Journey and accommodation	27.06	27.01	-0.2	-11.259	< .001
for you the following issues of a tourist trip?	Activities and services at the destination	21.86	22.72	+3.93	9.906	< .001
tourist trip.	Experiences	28.06	24.32	-13.32	-2.564	<.01

It can be seen that organization and preparation stage gain relevance in consumers' mind, together with activities and services at destination, losing importance experiences at destination (see Figure 5).

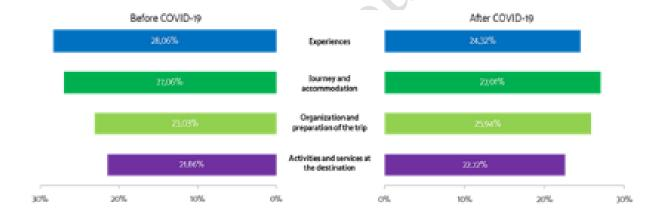


Figure 5. Changes in the importance of phases of a tourist trip (%).

Finally, analysing *how the use of transport will change in tourist trips*, we observe differences between the uses of each means of transport, before and after COVID-19 (see *t*-statistic in Table 5). Car use will increase substantially; meanwhile, almost all rest public transport such as airplanes, trains, buses, and car-sharing will decrease (see Figure 6).

Table 5. Changes in transport mean use (%)

		Before COVID-19	After COVID-19	$\Delta\%$	t	p
	Car	28.03	31.35	+11.84	5.375	< .001
How often	Airplane	20.44	18.94	-7.34	-15.452	< .001
did/will you use the following	Train/Metro	16.04	15.41	-3.92	-10.400	< .001
means of	Bus	14.87	13.67	-8.04	-12.762	< .001
transport?	Ship	10.32	10.76	+4.25	+3.356	< .001
	Car-sharing	10.30	9.86	-4.20	-7.374	< .001

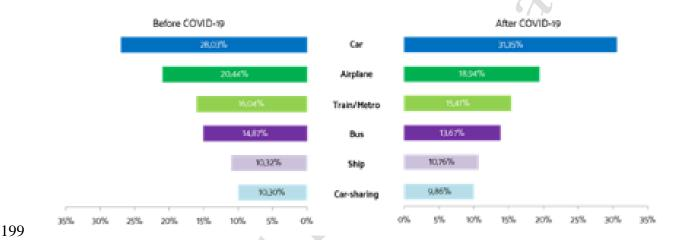


Figure 6. Expected changes in transport mean use (%).

## Consumer's propensity to change due to COVID-19: A segmentation analysis

Based on behavioural responses to COVID-19, and considering consumers' heterogeneous judgment of the risks and consequences (Isaac & Velden, 2018), segmentation analysis was carried out. First, a hierarchical cluster using the Ward method was made, where the suitability of obtaining a solution formed by three clusters was determined. Then, for the final composition of the groups, a non-hierarchical cluster analysis (K-means) was applied. Furthermore, a discriminant analysis was carried out for validation purposes, which showed that 96.8% of the cases have been correctly classified (Hair et al., 2010). For the analysis, we

utilized seven variables to characterize these groups of consumers: (1) travel intentions according to geographical distance, (2) travel group, (3) length of vacation, (4) expected price increase, (5) expected increase in the use of virtual technologies, (6) impact of COVID-19 according to the destination, and (7) impact of COVID-19 according trip' goals.

In what follows the three clusters are described according to the interpretation of the variables used to determine homogeneous groups of consumers.

#### The true believers

This segment accounts for 29.8% of consumers. This type of consumer expects a lower impact of COVID-19 on tourism, and therefore expects to continue traveling to the same destinations they have planned (59.4%) and with their habitual travel companions (79.9%). Although they expect an average increase in the prices of tourist services in general, they are not likely to shorten their vacation period (71.1%). Moreover, this group of consumers considers that there will be a moderate increase in the use of virtual technologies for tourism purposes. Compared with other segments, this is the most balanced in terms of gender, being composed of 48.7% men and 51.3% women. This group includes the majority of people between 18 and 24 years old (52%) and a good proportion of people between 25 and 40 (31%) and between 41 and 54 (30.3%). Consumers in this group are optimistic people and can be called *true believers*, as they do not intend to make changes to their traditional tourist routines, and therefore will continue with their normal travel planning.

#### The cautious travellers

This segment encompasses 30.9% of respondents. More local trips (68.7%) but of equal length (72.2%) and with their traditional travel groups (75.1%) are preferred by this segment of consumers. This group of tourists expects a modest impact on tourist destinations as a result of COVID-19, and in turn considers that there will be a moderate increase in the prices of accommodation, transport, food, and tourist activities. Furthermore, this group considers

that although the impact of virtual technologies will increase, this will not be exaggerated. If we analyse the composition of the group, this is mostly composed of females (59.9%) and encompasses a good proportion of people between 25 and 40 (31.7%) and between 41 and 54 years of age (29.2%). This group of consumers could be referred to as *cautious travellers*, since although they intend to continue with certain traditional patterns of travel (e.g. traveling with their traditional travel groups); they intend to opt for more local holidays, as they anticipate an impact on various geographical destinations.

241 The prophets of doom

The third segment is the largest in size (39.3%) and includes consumers who mostly prefer more local (69.1%), more individual (51.4%), and shorter (52.7%) trips. All of which because they predict a high impact of COVID-19 on all tourist destinations, which in turn leads them to forecast a high increase in the prices of the various tourist services and even a high increase in virtual technologies to replace face-to-face tourism. This group is made up of 55.7% women and 44.3% men and the age range distribution is quite homogeneous, but it is notable for including most people between 55 and 65 years (53.4%). This type of tourist has a negative outlook, intends to change several of their traditional tourist routines, opting for more individual, more local, and shorter trips and predicts that COVID-19 will have a severe impact on tourist destinations in conjunction with a high increase in prices. Therefore, this group could be called the *prophets of doom*.

#### **Conclusions and discussion**

#### Summary and discussion of findings

The findings of this study show that despite the appearance of coronavirus, tourism is seen as essential for the majority of people and part of their well-being. Previous literature (e.g., McCabe & Diekmann, 2015; Uysal et al., 2016) have demonstrated that tourism contributes to

the quality of life and the well-being of people, however, this study states that despite the global health crisis, tourism continues to be important in people's lives. Nevertheless, it should be noted that most people perceive tourism less and less as a leisure activity. This implies changes in the leisure basket. In this context, our results warn that the elderly will be the most affected with regard to traveling again, which is not surprising given that they have been one of the groups most affected healthwise by coronavirus.

258

259

260

261

262

263

264

265

266

267

268

269

270

271

272

273

274

275

276

277

278

279

280

281

282

Thereafter, by analysing the scope of the impact of COVID-19 on tourism, our findings provide evidence that destinations with open spaces and less mass tourism, such as mountain and rural tourism may increase in demand, in contrast to urban and coast tourism (Rodríguez-Pérez de Arenaza et al., 2019). Moreover, our results demonstrate that holiday tourism is predicted to be the most affected, while it is thought that specialized tourism (e.g. health and nature tourism) and affinity tourism (e.g. sports and business tourism) will be less affected. Furthermore, people consider that all tourist products will face a price increase after COVID-19. Accordingly, our results are consistent with previous literature that states that normally in pre- and post-crisis periods increases occur in the price of tourist services (Jiménez-Guerrero et al., 2019). The increasing of costs, fall in demand, and also possible limits in supply are possible arguments that may explain consumers' expectations regarding prices. In fact, this crisis is providing examples of price cuts in situations of industry overcapacity, such as the case of air transport, where prices have fallen sharply (La Vanguardia, 2020). However, opposite evidences are found in the train transport (El Pais, 2020). Our findings also anticipate a general increase in the use of virtual technologies, which will make up for some of the reduction in presential tourism, thereby hastening the expected adoption of this type of technology.

Regarding changes in tourist behaviour patterns, while segmentation analysis yields three segments, overall results also show certain prevailing trends, such as a greater

propensity for more local and individual travels. If anything, people are inclined to contract more insurance. In such a way, our results are consistent with previous analyses (e.g., Sarman et al., 2020), that identify health-related crisis events as one of the drivers for increased travel insurance purchase. Furthermore, our results, as well as confirming that the car is the preferred means of transport for tourists, anticipate its increased use, in contrast to a reduced use of public transport (e.g. airplane, bus), which may lead to a stagnation in demand for public transport services. Our findings also suggest that people will use fewer tourist intermediaries, giving more relevance to pre-purchase stages regarding the organization and planning of the trip at the expenses of experiences at destination. Furthermore, our results allow us to say that the COVID-19 is acting as a brake on the intense growth of home- and car-sharing services, which could lead to these types of services having to be rethought or to undergo innovation to meet new consumer's safety needs. Furthermore, our results show that in overall, women tourists foresee to make more changes in their travel routines than men, consistent with previous literature (Lepp & Gibson, 2003).

Finally, the study contributes to the identification of three segments of tourists with clearly different decision-making behaviours as a result of COVID-19. One group is made up of tourists who do not intend to make too many changes in their routines and therefore continue with their normal travel planning, these are the 'true believers'. Secondly, a group of 'cautious travellers', who choose to change certain traditional travel patterns. The third group could be named as 'prophets of doom' since they choose to change the vast majority of their normal tourist routines because they foresee a high impact of the COVID-19 on all aspects of tourism. This behavioural segmentation could help decision-makers to adopt more effective hospitality and tourism decisions (Isaac, 2020).

## *Implications*

This study offers several theoretical and managerial implications. From a theoretical point of view, we identify the benefits of re-evaluating the activities considered as leisure, as well as the renewed relevance of alternative evaluation phase and choice criteria by addressing various issues of concern, such as the role of information, planning and the pre-trip stage.

From the managerial point of view, based on the results of this study and on the review of the literature on crisis event management, this work addresses some guidelines for appropriate marketing recovery plans. This means forging a link between consumer decision-making and marketing management. Appropriate product management, should not resort to excessive price decreases or increases, it should provide timely and trusty information, and a promotional strategy oriented to ensure a sensation of safety. Accordingly, the hospitality industry should incorporate signals to their customers that maximize the perception of safety. Moreover, it is of particular relevance that destination management organizations help to support recovery initiatives for the hospitality industry, not be disjointed from the local cultural context.

It is also necessary to redefine the range of products on offer, especially for the third age sector, and opportunities are emerging for virtual leisure alternatives, in particular, in relation to places that are visited en masse, such as museums or major tourist destinations. In relation to insurance and coverage management companies, these can find business opportunities in renewed demands from potential customers. Likewise, the restaurant industry may find an increased predisposition to adopt new payment services that avoid cash, such as apps or restaurant coupons. Finally, the sharing economy could consider devising new quality signals to reduce perceived risks and fears.

#### Limitations and future research lines

332

333

334

335

336

337

338

339

340

341

342

343

Carried out in the assimilation phase of the crisis, this study is not exempt from certain limitations. Further evidence from longer research periods are needed to detect post consumption behaviour and fully assess the impact of COVID-19. Another avenue of research is the reassessment of the drivers of customer satisfaction and loyalty. Moreover, although this study raises some managerial guidelines, it is necessary to explain how quality signals in hospitality can incorporate relevant information on health conditions. Finally, an emerging debate that deserves attention is about the duration of the COVID-19 effects, between those who consider a simple short-term effect (Zopiatis et al., 2019), even when they have catastrophic effects (Rittichainuwat et al., 2018), and those who posit a long-term effect that will change a generation's behaviour (e.g., Malmendier & Nagel, 2011).

#### References

- 344 Adam, I. (2015). Backpackers' risk perceptions and risk reduction strategies in Ghana.
- *Tourism Management*, 49, 99–108. https://doi.org/10.1016/j.tourman.2015.02.016
- 346 ALA-Asociación de Líneas Aéreas, (2020, June 9). Impact of COVID-19 on Spanish airline
- industry. https://www.alaspain.com/2020/06/09/impacto-del-covid-19-en-el-sector-
- 348 aereo/
- 349 Albaladejo, I. P., & González-Martínez, M. (2019). Congestion affecting the dynamic of
- tourism demand: evidence from the most popular destinations in Spain. Current Issues in
- 351 *Tourism*, 22(13), 1638–1652. https://doi.org/10.1080/13683500.2017.1420043
- Campiranon, K., & Arcodia, C. (2008). Market Segmentation in Time of Crisis. *Journal of*
- 353 Travel & Tourism Marketing, 23(2-4), 151–161. https://doi.org/10.1300/j073v23n02\_12
- 354 El País. (2020, June 19). Renfe estrena la 'nueva normalidad' eliminando las tarifas más
- económicas del AVE. Retrieved from https://elpais.com/economia/2020-06-18/renfe-

356	estrena-la-nueva-normalidad-eliminando-las-tarifas-mas-economicas-del-ave.html
357	Floyd, M. F., Gibson, H., Pennington-Gray, L., & Thapa, B. (2004). The effect of risk
358	perceptions on intentions to travel in the aftermath of september 11, 2001. Journal of
359	Travel and Tourism Marketing, 15(2–3), 19–38. https://doi.org/10.1300/J073v15n02_02
360	Garau-Vadell, J. B., Gutierrez-Taño, D., & Diaz-Armas, R. (2018). Economic crisis and
361	residents' perception of the impacts of tourism in mass tourism destinations. Journal of
362	Destination Marketing & Management, 7, 68-75. doi:10.1016/j.jdmm.2016.08.008
363	Goeldner, C.R., & Ritchie, J.R.B., 2012. Tourism: principles, practices, philosophies. John
364	Wiley and Sons, Inc.
365	Hair, J.F., Black, W.C., Babin, B.J., & Anderson, R.E., 2010. Multivariate Data Analysis: a
366	Global Perspective, Prentice Hall.
367	Hossain, M. (2020). Sharing economy: A comprehensive literature review. <i>International</i>
368	Journal of Hospitality Management, 87, 102470.
369	https://doi.org/10.1016/j.ijhm.2020.102470
370	IATA-International Air Transport Association. (2020, June 17). The worst may be yet to
371	come – Impacts of COVID-19 on European Aviation and Economy Increasing.
372	Retrieved from https://www.iata.org/en/pressroom/pr/2020-06-18-01/
373	Isaac, R. K. (2020). An Exploratory Study: The Impact of Terrorism on Risk Perceptions. An
374	Analysis of the German Market Behaviours and Attitudes Towards Egypt. Tourism
375	Planning and Development. https://doi.org/10.1080/21568316.2020.1753106
376	Isaac, R. K., & Velden, V. (2018). The German source market perceptions: how risky is
377	Turkey to travel to? <i>International Journal of Tourism Cities</i> , 4(4), 429–451.
378	https://doi.org/10.1108/IJTC-11-2017-0057
379	Jiménez-Guerrero, J. F., Piedra-Muñoz, L., Galdeano-Gómez, E., & Pérez-Mesa, J. C. (2019).
380	The Global Economic Crisis and International Tourism: A Sub-Continental Analysis.

381 *Tourism Planning & Development*, 1–24. 382 https://doi.org/10.1080/21568316.2019.1683887 383 Jin, X. (Cathy), Qu, M., & Bao, J. (2019). Impact of crisis events on Chinese outbound tourist 384 flow: A framework for post-events growth. Tourism Management, 74, 334–344. 385 https://doi.org/10.1016/j.tourman.2019.04.011 386 Johns Hopkins University. (2020). COVID-19 Dashboard. Retrieved June 30, 2020, from 387 https://coronavirus.jhu.edu/map.html 388 Jonas, A., Mansfeld, Y., Paz, S., & Potasman, I. (2011). Determinants of Health Risk 389 Perception Among Low-risk-taking Tourists Traveling to Developing Countries. Journal 390 of Travel Research, 50(1), 87–99. https://doi.org/10.1177/0047287509355323 391 Kahneman, D., & Tversky, A.. (1979). Prospect theory: An analysis of decision under risk. 392 Econometrica, 47(2), 263-291. https://doi.org/10.2307/1914185 393 Kim, H., Schroeder, A., & Pennington-Gray, L. (2016). Does culture influence risk 394 perceptions? Tourism Review International, 20(1), 11–28. 395 https://doi.org/10.3727/154427216X14581596798942 396 Kozak, M., Crotts, J. C., & Law, R. (2007). The impact of the perception of risk on 397 international travellers. International Journal of Tourism Research, 9(4), 233–242. 398 https://doi.org/10.1002/jtr.607 399 La Vanguardia. (2020, June 21). Las aerolíneas vuelven a volar hoy en plena guerra de 400 precios. Retrieved from 401 https://www.lavanguardia.com/economia/20200621/481882138231/aviones-companias-402 aereas-volar-espana-espana-covid-coronavirus-restrucciones.html 403 Lehto, X., Douglas, A. C., & Park, J. (2007). Mediating the effects of natural disasters on 404 travel intention. Journal of Travel and Tourism Marketing, 23(2–4), 29–43. 405 https://doi.org/10.1300/J073v23n02\_03

406 Lepp, A., & Gibson, H. (2003). Tourist roles, perceived risk and international tourism. *Annals* 407 of Tourism Research, 30(3), 606–624. https://doi.org/10.1016/S0160-7383(03)00024-0 Lerner, J. S., & Keltner, D. (2001). Fear, anger, and risk. Journal of Personality and Social 408 409 Psychology, 81(1), 146–159. https://doi.org/10.1037/0022-3514.81.1.146 410 Liu, B., Schroeder, A., Pennington-Gray, L., & Farajat, S. A. D. (2016). Source market 411 perceptions: How risky is Jordan to travel to? *Journal of Destination Marketing and* Management, 5(4), 294–304. https://doi.org/10.1016/j.jdmm.2016.08.005 412 413 Malmendier, U., & S. Nagel. (2011). Depression Babies: Do Macroeconomic Experiences 414 Affect Risk Taking?. Quarterly Journal of Economics, 126, 373-416. 415 Mao, C. K., Ding, C. G., & Lee, H. Y. (2010). Post-SARS tourist arrival recovery patterns: 416 An analysis based on a catastrophe theory. *Tourism Management*, 31(6), 855–861. 417 https://doi.org/10.1016/j.tourman.2009.09.003 418 McCabe, S., & Diekmann, A. (2015). The rights to tourism: Reflections on social tourism and 419 human rights. Tourism Recreation Research, 40(2), 194–204. 420 https://doi.org/10.1080/02508281.2015.1049022 421 Medlik, S., & Middleton, V.T. (1973). Product formulation in tourism. Tourism and 422 Marketing, 13(1), 138-154. 423 Meng, F. (2010). Individualism/collectivism and group travel behavior: A cross-cultural 424 perspective. International Journal of Culture, Tourism and Hospitality Research, 4(4), 425 340–351. https://doi.org/10.1108/17506181011081514 426 Mizrachi, I., & Fuchs, G. (2016). Should we cancel? An examination of risk handling in 427 travel social media before visiting ebola-free destinations. Journal of Hospitality and 428 Tourism Management, 28, 59–65. https://doi.org/10.1016/j.jhtm.2016.01.009 429 OECD-Organisation for Economic Co-operation and Development. (2020, June 2). 430 Coronavirus pandemic is an unprecedented crisis for the tourism economy. Retrieved

431	from https://www.oecd.org/coronavirus/policy-responses/tourism-policy-responses-to-
432	the-coronavirus-covid-19-6466aa20/#section-d1e216
433	Park, K., & Reisinger, Y. (2010). Differences in the Perceived Influence of Natural Disasters
134	and Travel Risk on International Travel. Tourism Geographies, 12(1), 1–24.
435	https://doi.org/10.1080/14616680903493621
436	Payne, J. W., & Bettman, J. R. (2004). Walking with the scarecrow: The information-
137	processing approach to decision research. Blackwell handbook of judgment and decision
438	making, 110-132.
139	Promsivapallop, P., & Kannaovakun, P. (2018). Travel risk dimensions, personal-related
140	factors, and intention to visit a destination: a study of young educated German adults.
141	Asia Pacific Journal of Tourism Research, 23(7), 639–655.
142	https://doi.org/10.1080/10941665.2018.1485718
143	Reisinger, Y., & Mavondo, F. (2005). Travel Anxiety and Intentions to Travel Internationally:
144	Implications of Travel Risk Perception. Journal of Travel Research, 43(3), 212–225.
145	https://doi.org/10.1177/0047287504272017
146	Rittichainuwat, B., Nelson, R., & Rahmafitria, F. (2018). Applying the perceived probability
147	of risk and bias toward optimism: Implications for travel decisions in the face of natural
148	disasters. Tourism Management, 66, 221–232.
149	https://doi.org/10.1016/j.tourman.2017.09.013
450	Rittichainuwat, B., & Chakraborty, G. (2009). Perceived travel risks regarding terrorism and
451	disease: The case of Thailand. Tourism Management, 30(3), 410–418.
452	https://doi.org/10.1016/j.tourman.2008.08.001
453	Rodríguez-Pérez de Arenaza, D., Hierro, L. Á., & Patiño, D. (2019). Airbnb, sun-and-beach
454	tourism and residential rental prices. The case of the coast of Andalusia (Spain). Current
155	Issues in Tourism. https://doi.org/10.1080/13683500.2019.1705768

456	Sánchez-Cañizares, S. M., Cabeza-Ramírez, L. J., Muñoz-Fernández, G., & Fuentes-García,
457	F. J. (2020). Impact of the perceived risk from Covid-19 on intention to travel. Current
458	Issues in Tourism,. https://doi.org/10.1080/13683500.2020.1829571
459	Sarman, I., Curtale, R., & Hajibaba, H. (2020). Drivers of Travel Insurance Purchase. <i>Journal</i>
460	of Travel Research, 59(3), 545–558. https://doi.org/10.1177/0047287519843187
461	Seabra, C., Abrantes, J. L., & Kastenholz, E. (2014). The influence of terrorism risk
462	perception on purchase involvement and safety concern of international travellers.
463	Journal of Marketing Management, 30(9–10), 874–903.
464	https://doi.org/10.1080/0267257X.2014.934904
465	Senbeto, D. L., & Hon, A. H. Y. (2020). The impacts of social and economic crises on tourist
466	behaviour and expenditure: an evolutionary approach. Current Issues in Tourism, 23(6),
467	740–755. https://doi.org/10.1080/13683500.2018.1546674
468	Sigala, M. (2020). Tourism and COVID-19: Impacts and implications for advancing and
469	resetting industry and research. Journal of Business Research, 117, 312-321.
470	https://doi.org/10.1016/j.jbusres.2020.06.015
471	Spanish Government. (2020, March 14). Government decrees state of emergency to stop
472	spread of coronavirus COVID-19. Retrieved from
473	https://www.lamoncloa.gob.es/lang/en/gobierno/councilministers/Paginas/2020/2020031
474	4council-extr.aspx
475	Spanish Health Ministry of Spain. (2020). Retrieved from
476	https://www.mscbs.gob.es/en/profesionales/saludPublica/ccayes/alertasActual/nCov-
477	China/planDesescalada.htm
478	Spanish National Statistics Institute. (2020). Retrieved from https://www.ine.es/
479	Statista. (2020). Forecast revenue losses in the tourism industry due to coronavirus in Spain in
480	2020. Retrieved from https://es.statista.com/estadisticas/1108065/prevision-de-perdidas-

481	en-el-sector-turistico-por-el-coronavirus-covid-19-en-espana/
182	Tourspain. (2020). Tourism highlights. Retrieved from http://estadisticas.tourspain.es/en-
183	EN/estadisticas/fichadecoyuntura/paginas/default.aspx
184	Tussyadiah, I. P., Wang, D., & Jia, C. H. (2017). Virtual reality and attitudes toward tourism
485	destinations. In Information and communication technologies in tourism 2017 (pp. 229-
486	239). Springer.
187	UNWTO. (2020). International tourism and COVID-19. Retrieved from
488	https://www.unwto.org/international-tourism-and-covid-19
189	Uysal, M., Sirgy, M. J., Woo, E., & Kim, H. L. (2016). Quality of life (QOL) and well-being
190	research in tourism. Tourism Management, 53, 244–261.
191	https://doi.org/10.1016/j.tourman.2015.07.013
192	Walters, G., Wallin, A., & Hartley, N. (2019). The Threat of Terrorism and Tourist Choice
193	Behavior. Journal of Travel Research, 58(3), 370–382.
194	https://doi.org/10.1177/0047287518755503
195	World Economic Forum. (2019). The Travel & Tourism Competitiveness Report 2019.
196	Retrieved from http://www3.weforum.org/docs/WEF_TTCR_2019.pdf
197	Zenker, S., von Wallpach, S., Braun, E., & Vallaster, C. (2019). How the refugee crisis
198	impacts the decision structure of tourists: A cross-country scenario study. Tourism
199	Management, 71, 197–212. https://doi.org/10.1016/j.tourman.2018.10.015
500	Zopiatis, A., Savva, C. S., Lambertides, N., & McAleer, M. (2019). Tourism Stocks in Times
501	of Crisis: An Econometric Investigation of Unexpected Nonmacroeconomic Factors.
502	Journal of Travel Research, 58(3), 459–479. https://doi.org/10.1177/0047287517753998

# Supplementary material

## 505 Survey instrument

Variables	Measurement	Author/s
Section 1 - The importance of tourism and		
1	Likert scale	McCabe and
Tourism is essential in my life	1 = none; $5 = much$	Diekmann, 2015
<b>T</b>	Likert scale	
Tourism is part of my well-being	1 = none; $5 = much$	Uysal et al., 2016
4.6 GOVED 10	1 = will be lower; 2 = will be	C1 1 C11
After COVID-19, your consideration of	the same; $3 = \text{will be higher}$ ; $4 =$	Chang and Gibson,
traveling as a leisure activity?	will depend on the destination	2015
What kind of people will COVID-19	1 = children; 2 = youngsters; 3 =	Lagada et al. 2017
affect the most to travel again?	adults; 4 = elders	Losada et al., 2017
Section 2 - The scope of impact of COVID	-19 on tourism	
How do you think COVID-19 will		
influence the price of?	Likert scale	McKercher, 2016;
Transport	1 = none; 5 = much	Medlik and
Accommodation	I = none; $3 = \text{much}$ Index 0 to 100	Middleton, 1973
Food	muca o to 100	y Minuferon, 1973
Activities at destination	<b>1 1 1 1 1 1 1 1 1 1</b>	
Do you think that COVID-19 will		
negatively affect these destination tourist		
types?	Likert scale	Duman et al., 2020;
Coast tourism	1 = none; $5 = much$	Goeldner and Ritchie,
Urban tourism	Index 0 to 100	2012
Rural tourism		
Mountain tourism		
How do you think COVID-19 has		
affected the following tourism products?		
Leisure/holiday tourism	Likert scale	Duman et al., 2020;
Sports tourism	1 = none; $5 = much$	Goeldner and Ritchie,
Health tourism	Index 0 to 100	2012
Nature tourism		
Cultural tourism		
Business tourism		
How much do you think that virtual		
tourism technologies (virtual reality,		
augmented reality) will be used after COVID-19?	Likert scale	Tuggradiah at al
Places of massive visit	1 = none; $5 = much$	Tussyadiah et al., 2017
Far destinations	Index 0 to 100	2017
Places of cultural content		
Natural environments		
	ittarns	
Section 3 - Changes in tourist behavior pa How do you think COVID-19 will change		
the way you do tourism?		
the way you do tourism:	1 = I will travel more	
	domestically; $2 = \text{It will be the}$	Reisinger and
Regarding geographical distance	same as before; 3= I will travel	Mavondo, 2005
	more internationally	141a v Ollato, 2005
	1 = I will travel more	
	individually; $2 = \text{It will be the}$	
Regarding the number of people	same as before; $3 = I$ will travel	Meng,2010
	more as a group	

Regarding the organization of the trip  Regarding the contracting of coverages (insurance, cancellations)  Regarding the duration of your vacation/holiday  Regarding the period that you usually made/scheduled your vacation trip  Regarding the use of shared housing (e.g. Airbnb,)  Refore COVID-19, how important were for you the following issues of a tourist trip?  Organization and preparation of the trip Journey and accommodation Activities and services at the destination Experiences  After COVID-19, how important will be for you the following issues of a tourist trip?  Organization and preparation of the trip Journey and accommodation Activities and services at the destination Experiences  After COVID-19, how finportant will be for you the following issues of a tourist trip?  Organization and preparation of the trip Journey and accommodation Activities and services at the destination Experiences  Before COVID-19, how finportant will be for you the following issues of a tourist trip?  Activities and services at the destination Experiences  After COVID-19, how often did you use the following means of transport?  Airplane  Train/Metro  Ship  Bus  Car  Car-sharing  Likert scale  1 = none; 5 = much Index 0 to 100  Likert scale  1 = none; 5 = much Index 0 to 100  Likert scale  1 = none; 5 = much Index 0 to 100  Hossain, 2020; Nerhagen, 2003  Nerhagen, 2003  Nerhagen, 2003  Regarding the curation of your traction; 2 = It will be of some transport?  Airplane  Train/Metro  Ship  Bus  Car  Car-sharing  Likert scale  1 = none; 5 = much Index 0 to 100  Hossain, 2020; Nerhagen, 2003  Regarding the duration of the trip Journey and accommodation Activities and services at the destination Experiences  Age category  Educational level  Hossain, 2020; Perpiña et al., 2018  Hossain, 2020; Perpiña et al., 2018  Formary, Secondary; University Name of province			
Regarding the contracting of coverages (insurance, cancellations)  Regarding the duration of your vacation/holiday  Regarding the duration of your vacation/holiday  Regarding the period that you usually made/scheduled your vacation trip  Regarding the use of shared housing (e.g. Airbnb,)  Regarding the period that you usually made/scheduled your vacation trip  Regarding the period that you usually made/scheduled your vacation trip  Regarding the period that you usually made/scheduled your vacation trip  Regarding the period that you usually made/scheduled your vacation trip  Regarding the period that you usually made/scheduled your vacation trip  Regarding the period that you usually made/scheduled your vacation trip  Regarding the period that you usually made/scheduled your vacation trip  Regarding the period that you usually made/scheduled your vacation trip  Regarding the period that you usually made/scheduled your vacation trip  Likert scale  1 = none; 5 = much Index 0 to 100  Rodovyk and  Tasci, 2020  Cohen et al., 2013; Godovyk and  Tasci, 2020  Cohen et al., 2013; Godovyk and  Tasci, 2020  Cohen et al., 2013; Godovyk and  Tasci, 2020  Nerhagen, 2003  Regarding the use shared housing meres  Likert scale  1 = none; 5 = much Index 0 to 100  Regarding the use shared housing meres  Likert scale  1 = none; 5 = much Index 0 to 100  Regarding the use shared housing meres  Likert scale  1 = none; 5 = much Index 0 to 100  Regarding the use shared housing meres  Likert scale  1 = none; 5 = much Index 0 to 100  Regarding the use shared housing least prometry trips  Regardi	Regarding the organization of the trip	intermediaries; 2 = It will be the same as before; 3 = I will rely more on tourist intermediaries	Camilleri, 2018
Regarding the period that you usually made/scheduled your vacation/holiday  Regarding the use of shared housing (e.g. Airbnb,)  Before COVID-19, how important were for you the following issues of a tourist trip?  Organization and preparation of the trip Journey and accommodation Activities and services at the destination Experiences  Before COVID-19, how important will be for you the following issues of a tourist trip?  Organization and preparation of the trip Journey and accommodation Activities and services at the destination Experiences  Before COVID-19, how often did you use the following means of transport?  Airplane  Train/Metro Ship Bus Car Car-Saharing After COVID-19, how often will you use the following means of transport?  Airplane Train/Metro Ship Bus Car Car-Sharing Section 4 – Demographic profile Sex Age category  Educational level  2 = It will be of equal duration; 3 = It will use of longer duration the usual date; 2 = I would modify my usual travel dates 1 = I will use shared housing less; 2 = It will be the same as before; 3 = I will use shared housing more  Guttentag et al., 2007  Kozak et al., 2007  Kozak et al., 2007  Kozak et al., 2007  Likert scale 1 = none; 5 = much Index 0 to 100 Tasci, 2020  Cohen et al., 2013; Godovyk and Tasci, 2020  Tasci, 2020  Tasci, 2020  Cohen et al., 2013; Godovyk and Tasci, 2020  Likert scale 1 = none; 5 = much Index 0 to 100 Tasci, 2020  Nerhagen, 2003  Nerhagen, 2003  Significant for the trip Index 0 to 100  Ship Bus Car Car-Saharing  Section 4 – Demographic profile Sex  Age category  Educational level  Age category  Educational level		than before; 2 = I will hire the same coverages; 3 = I will hire more coverages than before	Sarman et al., 2019
Regarding the period that you usually made/scheduled your vacation trip  Regarding the use of shared housing (e.g. Airbnb,)  Before COVID-19, how important were for you the following issues of a tourist trip?  Organization and preparation of the trip Journey and accommodation Activities and services at the destination Experiences  After COVID-19, how often did you use the following means of transport?  Airplane  Train/Metro Ship Bus Car Car-sharing After COVID-19, how often will you use the following means of transport?  Airplane Train/Metro Ship Bus Car Car-sharing After COVID-19, how often will you use the following means of transport?  Airplane Train/Metro Ship Bus Car Car-sharing After COVID-19, how often will you use the following means of transport?  Airplane Train/Metro Ship Bus Car Car-sharing After COVID-19, how often will you use the following means of transport?  Airplane Train/Metro Ship Bus Car Car-sharing After COVID-19, how often will you use the following means of transport?  Airplane Train/Metro Ship Bus Car Car-sharing After COVID-19, how often will you use the following means of transport?  Airplane Train/Metro Ship Bus Car Car-sharing After COVID-19, how often will you use the following means of transport?  Airplane Train/Metro Ship Index 0 to 100  Likert scale  1 = none; 5 = much Index 0 to 100 Nerhagen, 2003  Hossain, 2020; Nerhagen, 2003  Likert scale  1 = none; 5 = much Index 0 to 100 Nerhagen, 2003  Exertion 4 - Demographic profile Section 4 - Demographic profile Educational level  Primary; Secondary; University		<ul><li>2 = It will be of equal duration;</li><li>3 = It will be of longer duration</li></ul>	Gokovali et al., 2007
Regarding the use of shared housing (e.g. Airbnb,)  Before COVID-19, how important were for you the following issues of a tourist trip? Organization and preparation of the trip Journey and accommodation Activities and services at the destination Experiences After COVID-19, how important will be for you the following issues of a tourist trip? Organization and preparation of the trip Journey and accommodation Activities and services at the destination Experiences Before COVID-19, how often did you use the following means of transport? Airplane Train/Metro Ship Bus Car Car-sharing After COVID-19, how often will you use the following means of transport? Airplane Train/Metro Ship Bus Car Car-sharing Section 4 - Demographic profile Sex Age category Educational level  Index 0 to 100  Likert scale 1 = none; 5 = much Index 0 to 100  Likert scale 1 = none; 5 = much Index 0 to 100  Likert scale 1 = none; 5 = much Index 0 to 100  Hossain, 2020; Nerhagen, 2003  Bus Car Car-sharing  Likert scale 1 = none; 5 = much Index 0 to 100  Refrageria Airplane  Likert scale 1 = none; 5 = much Index 0 to 100  Refrageria Airplane  Likert scale 1 = none; 5 = much Index 0 to 100  Refrageria Airplane  Likert scale 1 = none; 5 = much Index 0 to 100  Refrageria Airplane  Likert scale 1 = none; 5 = much Index 0 to 100  Refrageria Airplane  Likert scale 1 = none; 5 = much Index 0 to 100  Refrageria Airplane  Likert scale 1 = none; 5 = much Index 0 to 100  Refrageria Airplane  Likert scale 1 = none; 5 = much Index 0 to 100  Refrageria Airplane  Likert scale 1 = none; 5 = much Index 0 to 100  Refrageria Airplane  Likert scale 1 = none; 5 = much Index 0 to 100  Refrageria Airplane  Likert scale 1 = none; 5 = much Index 0 to 100  Refrageria Airplane  Likert scale 1 = none; 5 = much Index 0 to 100  Refrageria Airplane  Likert scale 1 = none; 5 = much Index 0 to 100  Refrageria Airplane  Likert scale 1 = none; 5 = much Index 0 to 100  Refrageria Airplane  Likert scale 1 = none; 5 = much Index 0 to 100  Refrageria Airplane  Likert scale 1 = none;		date; 2= I would modify my usual travel dates	Kozak et al., 2007
for you the following issues of a tourist trip?  Organization and preparation of the trip Journey and accommodation Activities and services at the destination Experiences After COVID-19, how important will be for you the following issues of a tourist trip?  Organization and preparation of the trip Journey and accommodation Activities and services at the destination Experiences Before COVID-19, how often did you use the following means of transport? Airplane Train/Metro Ship Bus Car Car-Sharing After COVID-19, how often will you use the following means of transport? Airplane Train/Metro Ship Bus Car Car-Sharing After COVID-19, how often will you use the following means of transport? Airplane Train/Metro Ship Bus Car Car-Sharing Section 4 - Demographic profile Sex Age category  Educational level  Likert scale  Likert scale  1 = Male; 2 = Female  18-24; 25-40; 41-54; 55-65; >  Esaac, 2020; Perpiña et al., 2018; All		less; 2 = It will be the same as before; 3 = I will use shared	Guttentag et al., 2017
trip? Organization and preparation of the trip Journey and accommodation Activities and services at the destination Experiences After COVID-19, how important will be for you the following issues of a tourist trip? Organization and preparation of the trip Journey and accommodation Activities and services at the destination Experiences Organization and preparation of the trip Journey and accommodation Activities and services at the destination Experiences Before COVID-19, how often did you use the following means of transport? Airplane Train/Metro Ship Index 0 to 100  Likert scale 1 = none; 5 = much Index 0 to 100 Nerhagen, 2003  Bus Car Car-Sharing After COVID-19, how often will you use the following means of transport? Airplane Train/Metro Ship Index 0 to 100 Likert scale 1 = none; 5 = much Index 0 to 100 Nerhagen, 2003  Elikert scale 1 = none; 5 = much Index 0 to 100 Nerhagen, 2003  Bus Car Car-Sharing  Likert scale 1 = none; 5 = much Index 0 to 100 Nerhagen, 2003  Hossain, 2020; Nerhagen, 2003  Bus Car Car-Sharing  Section 4 - Demographic profile Sex  1 = Male; 2 = Female 18-24; 25-40; 41-54; 55-65; >  Esaac, 2020; Perpiña et al., 2019; Yang et Educational level		-	
Organization and preparation of the trip Journey and accommodation Activities and services at the destination Experiences After COVID-19, how important will be for you the following issues of a tourist trip?  Organization and preparation of the trip Journey and accommodation Activities and services at the destination Experiences Before COVID-19, how often did you use the following means of transport? Airplane Train/Metro Ship Bus Car Car-sharing After COVID-19, how often will you use the following means of transport? Airplane Train/Metro Ship Airplane Train/Metro Ship Airplane Train/Metro Ship Bus Car Car-sharing  Section 4 – Demographic profile Sex  1 = Male; 2 = Female 18-24; 25-40; 41-54; 55-65; > Educational level  Primary; Secondary; University  al., 2018			
Journey and accommodation Activities and services at the destination Experiences After COVID-19, how important will be for you the following issues of a tourist trip?  Organization and preparation of the trip Journey and accommodation Activities and services at the destination Experiences Before COVID-19, how often did you use the following means of transport? Airplane Train/Metro Ship Bus Car Car-sharing After COVID-19, how often will you use the following means of transport? Airplane Train/Metro Ship Bus Car Car-sharing Train/Metro Ship Bus Car Car-sharing  Section 4 – Demographic profile Sex  1 = Male; 2 = Female  18-24; 25-40; 41-54; 55-65; > Educational level  Index 0 to 100  Tasci, 2020  Cohen et al., 2013; Godovyk and Tasci, 2020  Tasci, 2020			
Activities and services at the destination Experiences After COVID-19, how important will be for you the following issues of a tourist trip?  Organization and preparation of the trip Journey and accommodation Activities and services at the destination Experiences Before COVID-19, how often did you use the following means of transport?  Airplane Train/Metro Ship Bus Car Car-sharing After COVID-19, how often will you use the following means of transport?  Airplane Train/Metro Likert scale 1 = none; 5 = much Index 0 to 100 Nerhagen, 2003  Likert scale 1 = none; 5 = much Index 0 to 100 Nerhagen, 2003  Likert scale 1 = none; 5 = much Index 0 to 100 Nerhagen, 2003  Likert scale 1 = none; 5 = much Index 0 to 100 Nerhagen, 2003  Likert scale 1 = none; 5 = much Index 0 to 100 Nerhagen, 2003  Likert scale 1 = none; 5 = much Index 0 to 100 Nerhagen, 2003  Likert scale 1 = none; 5 = much Index 0 to 100 Nerhagen, 2003  Likert scale 1 = none; 5 = much Index 0 to 100 Nerhagen, 2003  Likert scale 1 = none; 5 = much Index 0 to 100 Nerhagen, 2003  Likert scale 1 = none; 5 = much Index 0 to 100 Nerhagen, 2003  Likert scale 1 = none; 5 = much Index 0 to 100 Nerhagen, 2003  Likert scale 1 = none; 5 = much Index 0 to 100 Nerhagen, 2003  Likert scale 1 = none; 5 = much Index 0 to 100 Nerhagen, 2003  Likert scale 1 = none; 5 = much Index 0 to 100 Nerhagen, 2003  Likert scale 1 = none; 5 = much Index 0 to 100 Nerhagen, 2003  Likert scale 1 = none; 5 = much Index 0 to 100 Nerhagen, 2003  Likert scale 1 = none; 5 = much Index 0 to 100 Nerhagen, 2003  Likert scale 1 = none; 5 = much Index 0 to 100 Nerhagen, 2003  Likert scale Index 0 to 100 Nerhagen, 2003  Likert scale Index 0 to 100 Nerhagen, 2003  Likert scale Index 0 to 100 Nerhagen, 2003			
Experiences After COVID-19, how important will be for you the following issues of a tourist trip?  Organization and preparation of the trip Journey and accommodation Activities and services at the destination Experiences  Before COVID-19, how often did you use the following means of transport?  Airplane Train/Metro 1 = none; 5 = much Index 0 to 100  Ship Index 0 to 100  Activities and services at the destination Experiences  Before COVID-19, how often did you use the following means of transport?  Airplane Train/Metro 1 = none; 5 = much Index 0 to 100  After COVID-19, how often will you use the following means of transport?  Airplane Train/Metro 1 = none; 5 = much Index 0 to 100  Airplane Train/Metro 1 = none; 5 = much Index 0 to 100  Section 4 - Demographic profile Sex 1 = Male; 2 = Female  Age category 1 = Male; 2 = Female  18-24; 25-40; 41-54; 55-65; Isaac, 2020; Perpiña et al., 2019; Yang et Educational level Primary; Secondary; University al., 2018		index 0 to 100	1 asc1, 2020
After COVID-19, how important will be for you the following issues of a tourist trip?  Organization and preparation of the trip Journey and accommodation Activities and services at the destination Experiences  Before COVID-19, how often did you use the following means of transport?  Airplane Train/Metro Ship Index 0 to 100  Tasci, 2020  Likert scale 1 = none; 5 = much Index 0 to 100  Nerhagen, 2003  Bus Car Car-sharing After COVID-19, how often will you use the following means of transport?  Airplane Train/Metro Likert scale 1 = none; 5 = much Index 0 to 100  Nerhagen, 2003  Elikert scale 1 = none; 5 = much Index 0 to 100  Nerhagen, 2003  Bus Car Car-sharing  Section 4 - Demographic profile Sex  1 = Male; 2 = Female 18-24; 25-40; 41-54; 55-65; > Isaac, 2020; Perpiña et al., 2019; Yang et Educational level			
for you the following issues of a tourist trip?  Organization and preparation of the trip Journey and accommodation Activities and services at the destination Experiences Before COVID-19, how often did you use the following means of transport? Airplane Train/Metro Ship Bus Car Car-sharing After COVID-19, how often will you use the following means of transport? Airplane Train/Metro Likert scale 1 = none; 5 = much Index 0 to 100  Likert scale 1 = none; 5 = much Index 0 to 100  Nerhagen, 2003  Hossain, 2020; Nerhagen, 2003  Likert scale 1 = none; 5 = much Index 0 to 100  Likert scale 1 = none; 5 = much Index 0 to 100  Nerhagen, 2003  Hossain, 2020; Nerhagen, 2003  Education 4 – Demographic profile Sex  1 = Male; 2 = Female 18-24; 25-40; 41-54; 55-65; > Isaac, 2020; Perpiña et al., 2019; Yang et Educational level			
trip?  Organization and preparation of the trip Journey and accommodation Activities and services at the destination Experiences Before COVID-19, how often did you use the following means of transport? Airplane Train/Metro Ship Bus Car Car-sharing After COVID-19, how often will you use the following means of transport? Airplane Train/Metro  Likert scale 1 = none; 5 = much Index 0 to 100  Nerhagen, 2003  Bus Car Car-sharing After COVID-19, how often will you use the following means of transport? Airplane Train/Metro Ship Index 0 to 100  Likert scale 1 = none; 5 = much Index 0 to 100  Nerhagen, 2003  Hossain, 2020; Nerhagen, 2003  Bus Car Car-sharing  Section 4 - Demographic profile Sex  1 = Male; 2 = Female 18-24; 25-40; 41-54; 55-65; >  Isaac, 2020; Perpiña et al., 2019; Yang et Educational level  Primary; Secondary; University  al., 2018			
Organization and preparation of the trip Journey and accommodation Activities and services at the destination Experiences Before COVID-19, how often did you use the following means of transport? Airplane Train/Metro Ship After COVID-19, how often will you use the following means of transport?  Airplane Car Car-sharing After COVID-19, how often will you use the following means of transport?  Airplane Train/Metro Likert scale 1 = none; 5 = much Index 0 to 100 Nerhagen, 2003  Bus Car Carinin/Metro Likert scale 1 = none; 5 = much Index 0 to 100 Nerhagen, 2003  Hossain, 2020; Nerhagen, 2003  Bus Car Car Car-sharing  Section 4 - Demographic profile Sex  1 = Male; 2 = Female 18-24; 25-40; 41-54; 55-65; > Esaac, 2020; Perpiña et al., 2019; Yang et Educational level		Lilzart sanla	Cohon et al. 2012:
Journey and accommodation Activities and services at the destination Experiences Before COVID-19, how often did you use the following means of transport?  Airplane Train/Metro Ship Bus Car Car-sharing After COVID-19, how often will you use the following means of transport?  Airplane Train/Metro Ship Likert scale Index 0 to 100 Nerhagen, 2003  Bus Car Car-sharing After COVID-19, how often will you use the following means of transport?  Airplane Train/Metro Ship Index 0 to 100 Tasci, 2020  Hossain, 2020; Nerhagen, 2003  Bus Car Car-sharing  Section 4 – Demographic profile Sex  1 = Male; 2 = Female 18-24; 25-40; 41-54; 55-65; > Esaac, 2020; Perpiña et al., 2019; Yang et Educational level  Primary; Secondary; University al., 2018			
Activities and services at the destination Experiences  Before COVID-19, how often did you use the following means of transport?  Airplane  Train/Metro  Ship  Index 0 to 100  Airplane  Car-sharing  After COVID-19, how often will you use the following means of transport?  Airplane  Train/Metro  Airplane  Train/Metro  Airplane  Train/Metro  Ship  Index 0 to 100  Likert scale  1 = none; 5 = much Index 0 to 100  Hossain, 2020; Nerhagen, 2003  Hossain, 2020; Nerhagen, 2003  Bus Car Car-sharing  Section 4 - Demographic profile Sex  Age category  Age category  Educational level  Primary; Secondary; University  al., 2018			
Experiences Before COVID-19, how often did you use the following means of transport?  Airplane Train/Metro Ship Bus Car Car-sharing After COVID-19, how often will you use the following means of transport?  Airplane Train/Metro Likert scale Train/Metro Ship After COVID-19, how often will you use the following means of transport?  Airplane Train/Metro Ship Bus Car Car-sharing  Section 4 – Demographic profile Sex Age category  Educational level  Elikert scale 1 = none; 5 = much Index 0 to 100  Thosain, 2020; Nerhagen, 2003  Hossain, 2020; Nerhagen, 2003  Flamale; 2 = Female 18-24; 25-40; 41-54; 55-65; > Isaac, 2020; Perpiña et al., 2019; Yang et Educational level		flidex 0 to 100	1 asc1, 2020
Before COVID-19, how often did you use the following means of transport?  Airplane Train/Metro Ship Bus Car Car-sharing After COVID-19, how often will you use the following means of transport?  Airplane Train/Metro Likert scale 1 = none; 5 = much Index 0 to 100 Nerhagen, 2003  Likert scale 1 = none; 5 = much Index 0 to 100 Nerhagen, 2003  Hossain, 2020; Nerhagen, 2003  Likert scale 1 = none; 5 = much Index 0 to 100 Nerhagen, 2003  Bus Car Car-sharing  Section 4 - Demographic profile Sex  1 = Male; 2 = Female 18-24; 25-40; 41-54; 55-65; > Isaac, 2020; Perpiña et al., 2019; Yang et Educational level  Primary; Secondary; University al., 2018			
the following means of transport?  Airplane Train/Metro 1 = none; 5 = much Index 0 to 100  Bus Car Car-sharing After COVID-19, how often will you use the following means of transport?  Airplane Train/Metro Airplane Train/Metro Ship Bus Car Car-sharing  Section 4 - Demographic profile Sex  Age category  Educational level  Likert scale 1 = none; 5 = much Index 0 to 100  Likert scale 1 = none; 5 = much Index 0 to 100  Hossain, 2020; Nerhagen, 2003  Hossain, 2020; Nerhagen, 2003  Isaac, 2020; Perpiña et al., 2019; Yang et Educational level			
Airplane Train/Metro $1 = none; 5 = much$ Index 0 to 100  Bus Car Car-sharing After COVID-19, how often will you use the following means of transport? Airplane Train/Metro Ship Bus Car Car-sharing Airplane Train/Metro $1 = none; 5 = much$ Index 0 to 100  Likert scale $1 = none; 5 = much$ Index 0 to 100  Hossain, 2020; Nerhagen, 2003  Bus Car Car-sharing  Section 4 - Demographic profile Sex $1 = Male; 2 = Female$ Age category $1 = Male; 2 = Female$ $18-24; 25-40; 41-54; 55-65; > Isaac, 2020; Perpiña et al., 2019; Yang et Educational level  Primary; Secondary; University al., 2018$		/	
Train/Metro $1 = \text{none}; 5 = \text{much}$ Hossain, 2020; Nerhagen, 2003  Bus Car Car-sharing After COVID-19, how often will you use the following means of transport? Airplane Train/Metro $1 = \text{none}; 5 = \text{much}$ Hossain, 2020; Nerhagen, 2003  Likert scale $1 = \text{none}; 5 = \text{much}$ Hossain, 2020; Nerhagen, 2003  Bus Car Car-sharing  Section $4 - Demographic profile$ Sex $1 = \text{Male}; 2 = \text{Female}$ Age category $1 = \text{Male}; 2 = \text{Female}$ $18-24; 25-40; 41-54; 55-65; > \text{Isaac, 2020; Perpiña et al., 2019; Yang et}$ Educational level $Primary; Secondary; University$ al., 2018		Likert scale	
Ship Bus Car Car-sharing After COVID-19, how often will you use the following means of transport? Airplane Train/Metro Ship Bus Car Car-sharing  Section 4 - Demographic profile Sex Age category Age category Educational level  Index 0 to 100  Nerhagen, 2003  Nerhagen, 2020; Nerhagen, 2020; Nerhagen, 2003  Hossain, 2020; Nerhagen, 2003  I = Male; 2 = Female 18-24; 25-40; 41-54; 55-65; > Isaac, 2020; Perpiña et al., 2019; Yang et Educational level			Hossain, 2020:
Bus Car Car-sharing After COVID-19, how often will you use the following means of transport? Airplane Train/Metro Ship Bus Car Car-sharing  Section 4 – Demographic profile Sex  Age category Age category Educational level  Bus Car Car-sharing  1 = Male; 2 = Female 18-24; 25-40; 41-54; 55-65; > Isaac, 2020; Perpiña et al., 2019; Yang et al., 2018			
Car-sharing After COVID-19, how often will you use the following means of transport?  Airplane Train/Metro Ship Bus Car Car-sharing  Section $4-Demographic\ profile$ Sex $Age\ category$ Educational level  Likert scale $1=none; 5=much \\ Index 0\ to\ 100$ Hossain, 2020; Nerhagen, 2003  Hossain, 2020; Nerhagen, 2003  Isaac, 2003  Isaac, 2020; Perpiña et al., 2019; Yang et al., 2018			ζ ,
After COVID-19, how often will you use the following means of transport?  Airplane Train/Metro Ship Bus Car Car-sharing  Section $4 - Demographic profile$ Sex $Age category$ Educational level  Airplane Likert scale $1 = none; 5 = much$ Index 0 to 100  Index 0 to 100  I	Car		
the following means of transport?  Airplane Train/Metro Ship Bus Car Car-sharing  Section $4-Demographic\ profile$ Sex $Age\ category$ Educational level  Likert scale $1=none;\ 5=much \\ Index\ 0\ to\ 100$ Hossain, 2020; Nerhagen, 2003  Hossain, 2020; Nerhagen, 2003  Hossain, 2020; Nerhagen, 2003  Finale; $2=Female$ $18-24;\ 25-40;\ 41-54;\ 55-65; > Isaac,\ 2020;\ Perpiña et al.,\ 2019;\ Yang\ et$ Educational level  Primary; Secondary; University al., 2018	Car-sharing		
Airplane Train/Metro Likert scale $1 = \text{none}$ ; $5 = \text{much}$ Nerhagen, 2020; Nerhagen, 2003 Ship Bus Car Car-sharing Section $4 - Demographic \ profile$ Sex $1 = \text{Male}$ ; $2 = \text{Female}$ Age category $18-24$ ; $25-40$ ; $41-54$ ; $55-65$ ; Isaac, 2020; Perpiña et al., 2019; Yang et Educational level Primary; Secondary; University al., 2018	After COVID-19, how often will you use		
Train/Metro Ship Bus Car Car-sharing  Section $4 - Demographic profile$ Sex Age category  Educational level  Elikert scale Hossain, 2020; Nerhagen, 2003  Hossain, 2020; Nerhagen, 2003  Hossain, 2020; Nerhagen, 2003  Set Hossain, 2020; Nerhagen, 2003  Isaac, 2003  Educational level  Frimary; Secondary; University  Al., 2018			
Train/Metro $1 = \text{none}$ ; $5 = \text{much}$ Index 0 to 100Hossain, 2020; Nerhagen, 2003Bus Car Car-sharing $1 = \text{none}$ ; $5 = \text{much}$ Index 0 to 100Hossain, 2020; Nerhagen, 2003Section 4 – Demographic profile Sex $1 = \text{Male}$ ; $2 = \text{Female}$ $18-24$ ; $25-40$ ; $41-54$ ; $55-65$ ; $2020$ ; Perpiña et al., 2019; Yang et Educational levelEducational levelPrimary; Secondary; Universityal., 2018		Likert scale	
Ship Bus Car Car-sharing  Section $4$ – Demographic profile Sex $Age category$ Educational level  Index 0 to 100  Nerhagen, 2003			
Car Car-sharing  Section $4$ – Demographic profile  Sex $1$ = Male; $2$ = Female  Age category $65$ Isaac, 2020; Perpiña et al., 2019; Yang et Educational level Primary; Secondary; University al., 2018	-	,	Nerhagen, 2003
$\begin{tabular}{lll} \hline Car-sharing & & & & & \\ \hline Section 4-Demographic profile & & & & \\ Sex & & 1=Male; 2=Female & & \\ Age category & & 18-24; 25-40; 41-54; 55-65; > & Isaac, 2020; Perpiña et al., 2019; Yang et \\ Educational level & Primary; Secondary; University & al., 2018 \\ \hline \end{tabular}$		mack o to 100	
Section 4 – Demographic profileSex $1 = \text{Male}; 2 = \text{Female}$ Age category $18-24; 25-40; 41-54; 55-65; > $ Isaac, 2020; Perpiña et al., 2019; Yang etEducational levelPrimary; Secondary; Universityal., 2018			
Sex $1 = \text{Male}$ ; $2 = \text{Female}$ Age category $18-24$ ; $25-40$ ; $41-54$ ; $55-65$ ; $>$ Isaac, 2020; Perpiña et al., 2019; Yang et         Educational level       Primary; Secondary; University       al., 2018			
Age category 18-24; 25-40; 41-54; 55-65; > Isaac, 2020; Perpiña et al., 2019; Yang et Educational level Primary; Secondary; University al., 2018		1 - Malar 2 Famala	
Age category 65 et al., 2019; Yang et Educational level Primary; Secondary; University al., 2018	SCA		Isaac 2020: Damiño
Educational level Primary; Secondary; University al., 2018	Age category		-
	Educational level		_
			, <u>2010</u>

## 508 References of supplementary material 509 Camilleri M.A. (2018). Tourism Distribution Channels. In: Travel Marketing, Tourism 510 Economics and the Airline Product. Tourism, Hospitality & Event Management. 511 Springer. 512 Chang, S., & Gibson, H. J. (2015). The relationships between four concepts (involvement, 513 commitment, loyalty, and habit) and consistency in behavior across leisure and tourism. 514 *Tourism Management Perspectives, 13,* 41–50. 515 https://doi.org/10.1016/j.tmp.2014.11.003 516 Cohen, S. A., Prayag, G., & Moital, M. (2013). Consumer behaviour in tourism: Concepts, 517 influences and opportunities. Current Issues in Tourism, 17(10), 872–909. 518 https://doi.org/10.1080/13683500.2013.850064 519 Duman, T., Erkaya, Y., & Topaloglu, O. (2020). Vacation interests and vacation type 520 preferences in Austrian domestic tourism. Journal of Travel & Tourism Marketing, 521 37(2), 217-245. https://doi.org/10.1080/10548408.2020.1740135 522 Godovykh, M., & Tasci, A. D. A. (2020). Customer experience in tourism: A review of 523 definitions, components, and measurements. Tourism Management Perspectives, 35. https://doi.org/10.1016/j.tmp.2020.100694 524 525 Goeldner, C.R., & Ritchie, J.R.B., 2012. Tourism: principles, practices, philosophies. John 526 Wiley and Sons, Inc. 527 Gokovali, U., Bahar, O., & Kozak, M. (2007). Determinants of length of stay: A practical use 528 of survival analysis. Tourism Management, 28(3), 736–746. 529 https://doi.org/10.1016/j.tourman.2006.05.004 530 Guttentag, D., Smith, S., Potwarka, L., & Havitz, M. (2017). Why Tourists Choose Airbnb: A 531 Motivation-Based Segmentation Study. *Journal of Travel Ressearch*, 57(3), 342–359.

https://doi.org/10.1177/0047287517696980

533	Hossain, M. (2020). Sharing economy: A comprehensive literature review. <i>International</i>
534	Journal of Hospitality Management, 87, 102470.
535	https://doi.org/10.1016/j.ijhm.2020.102470
536	Isaac, R. K. (2020). An Exploratory Study: The Impact of Terrorism on Risk Perceptions. An
537	Analysis of the German Market Behaviours and Attitudes Towards Egypt. Tourism
538	Planning & Development, in press. https://doi.org/10.1080/21568316.2020.1753106
539	Kozak, M., Crotts, J.C., & Law, R. (2007). The impact of the perception of risk on
540	international travellers. International Journal of Tourism Research, 9, 233-242.
541	https://doi.org/10.1002/jtr.607
542	Losada, N., Alén, E., Nicolau, J.L., & Domínguez, T. (2017). Senior tourists' accommodation
543	choices. International Journal of Hospitality Management, 66, 24–34.
544	https://doi.org/10.1016/j.ijhm.2017.06.014
545	McCabe, S., & Diekmann, A. (2015). The rights to tourism: Reflections on social tourism and
546	human rights. Tourism Recreation Research, 40, 194-204.
547	https://doi.org/10.1080/02508281.2015.1049022
548	McKercher, B. (2016). Towards a taxonomy of tourism products. <i>Tourism Management</i> , 54,
549	196-208. https://doi.org/10.1016/j.tourman.2015.11.008
550	Medlik, S., & Middleton, V.T. (1973). Product formulation in tourism. <i>Tourism and</i>
551	Marketing, 13(1), 138-154.
552	Meng, F. (2010). Individualism/collectivism and group travel behavior: A cross-cultural
553	perspective. International Journal of Culture, Tourism, and Hospitality Research, 4,
554	340–351. https://doi.org/10.1108/17506181011081514
555	Nerhagen, L. (2003). Travel Mode Choice: Effects of Previous Experience on Choice
556	Behaviour and Valuation. <i>Tourism Economics</i> , 9, 5–30.
557	https://doi.org/10.5367/000000003101298240

558 Perpiña, L., Camprubí, R., & Prats, L. (2019). Destination Image Versus Risk Perception. 559 *Journal of Hospitality & Tourism Research*, 43(1), 3–19. 560 https://doi.org/10.1177/1096348017704497 561 Reisinger, Y., & Mavondo, F. (2005). Travel Anxiety and Intentions to Travel Internationally: 562 Implications of Travel Risk Perception. *Journal of Travel Research*, 43, 212–225. 563 https://doi.org/10.1177/0047287504272017 564 Sarman, I., Curtale, R., & Hajibaba, H. (2020). Drivers of Travel Insurance Purchase. Journal 565 of Travel Research, 59, 545-558. https://doi.org/10.1177/0047287519843187 566 Tussyadiah, I. P., Wang, D., & Jia, C. H. (2017). Virtual reality and attitudes toward tourism 567 destinations. In Information and communication technologies in tourism 2017 (pp. 229-568 239). Springer. Uysal, M., Sirgy, M. J., Woo, E., & Kim, H. L. (2016). Quality of life (QOL) and well-being 569 570 research in tourism. Tourism Management, 53, 244–261. 571 https://doi.org/10.1016/j.tourman.2015.07.013 572 Yang, E. C. L., Khoo-Lattimore, C., & Arcodia, C. (2018). Power and empowerment: How 573 Asian solo female travellers perceive and negotiate risks. Tourism Managagement, 68, 32–45. https://doi.org/10.1016/j.tourman.2018.02.017 574